
## CALA

## Cala at Fernleigh Park

Long Marston








### Beautiful homes in an inspirational setting

Set in a brand new village community just a 10 minute drive from Stratford-upon-Avon, with abundant green spaces, cycle paths and countryside walks on your doorstep, Cala at Fernleigh Park is a wonderful place to call home.







## A home to suit you

Whether you're setting up your own place for the first time or looking for more space for a growing family, you'll find everything you are looking for at Fernleigh Park. There's a wide range of carefully thought out and crafted designs to choose from, all with beautifully laid-out, light and spacious interiors.

Flexible floorplans enable you to tailor your choice to your lifestyle, whether it be a home office with the assurance of consistent speed and connectivity with a full fibre hyperoptic connection, a playroom or a den. The charming, characterful exteriors incorporate distinctive architectural features in brick, timber and stone to give each home a personality all of its own.



## Reimagine life at Fernleigh Park

Forming part of a proposed garden village, Cala at Fernleigh Park is more than buying a new home, you will become part of a greater vision for a whole new community and way of life. Enjoy the best of both worlds with green and restful surroundings on your doorstep and easy access to a wealth of amenities in the wider area.

Just reimagine...












# Reimagine a greener environment

Set in a carefully thought out and landscaped environment created on the site of a former RAF airfield, the development integrates seamlessly with the existing green corridors which run alongside and around it. Fernleigh Park looks back to a semi-rural way of life, with allotments and a community orchard, wildlife ponds and parklands – and forwards to the modern desire for a healthier lifestyle than the bustling town or city.



### Reimagine a healthier lifestyle

Community spaces and cycle paths, play parks and sports pitches, tree lined streets and public meeting places abound, with a remarkable 48% of Fernleigh Park dedicated to outdoor amenities. Extensive new planting reflects Cala's commitment to sustainability, bio-diversity and providing a habitat where wildlife will prosper, as well as people.








# Reimagine a new community

As Fernleigh Park evolves, the community will be growing too. Plans for a proposed community centre, convenience store and lots more puts the needs of its new residents first and foremost so you can enjoy life here to the full.







Local photography



## Reimagine sustainable connectivity

Cala at Fernleigh Park is handily placed for country living and commuting alike with the facilities you need and the networks to get to where you want to be. Also, an integrated public transport system means you can make greener choices in how you travel with viable alternatives to just hopping in the car.



## Places to go



Poppin Village Shop and Masons Arms pub.



Pedestrian route linking to shops at Meon Vale and its leisure centre with sports hall, gym, all weather pitches and community centre.




Historic Stratford world-famous theatres, heritage trails and riverside walks.



Surrounded by green open space, paths and trails for walking and cycling including a traffic free route to Stratford Upon Avon Town via the Greenway



Shopping in Stratford including independents, high street retailers, restaurants and bars, plus out of town park with Waitrose and larger stores







Click here to find out more about the local area

### Royal Shakespeare Theatre

Stratford-Upon-Avon College

Stratford Girls Grammer School

Stratford Garden Centre

Riverside Caravan Park

 $\searrow$ 

Welford-Upon-Avon Primary School

Welford-Upon-Avon Golf Course

Long Marston Post Office

The Poppin village store

Londis

Meon Vale Employment centre

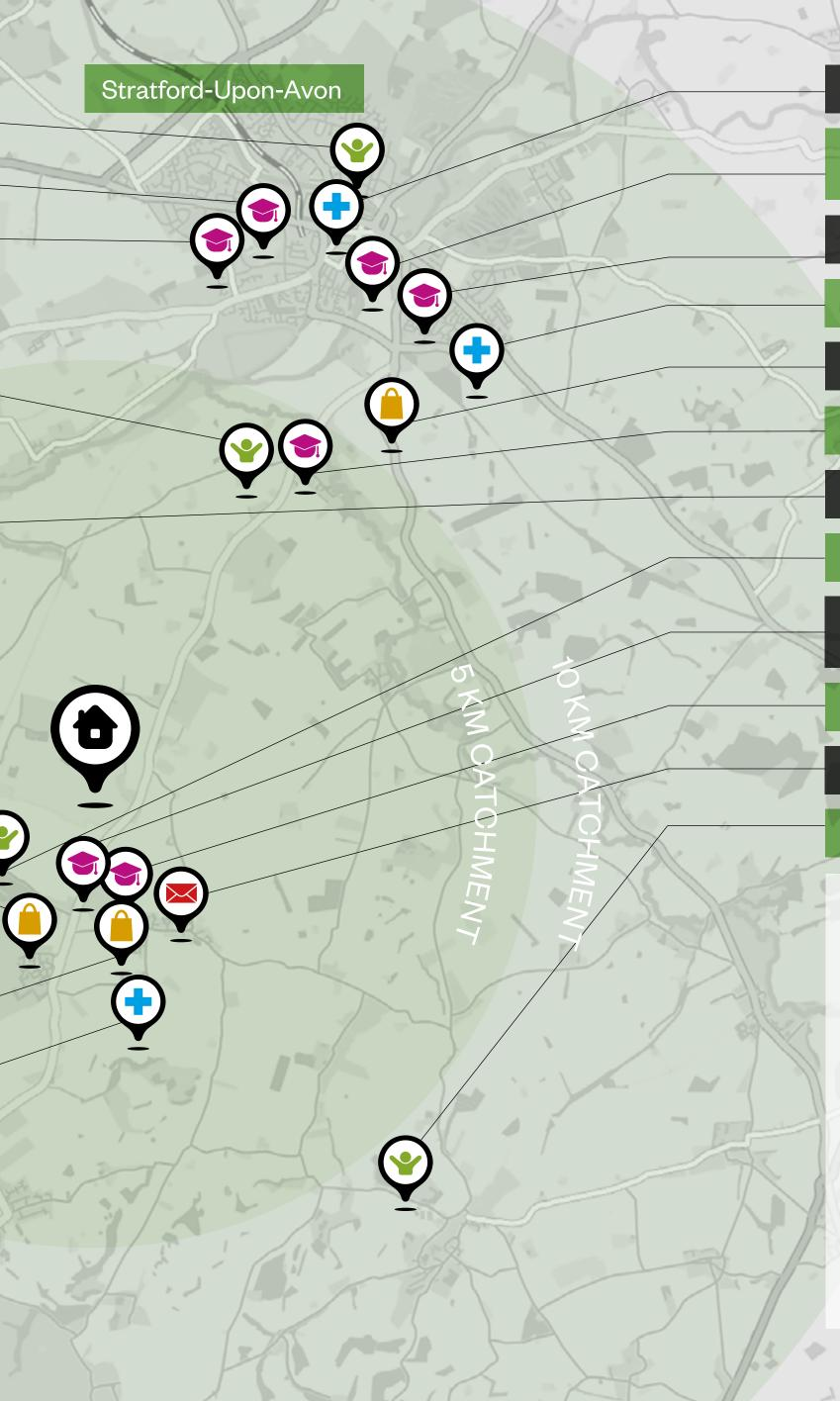
**Pebworth First School** 

Blackminster Middle School

Local store

Meon Medical Centre

Mickleton Primary School



### Lloyds Pharmacy

Stratford Primary School And Preparatory School

Bridgetown Primary School

**Rosebird Pharmacy** 

Waitrose

**Freshfields Nursery** 

Maypole Stores

Meon Vale Leisure Centre

Tudor Grange Primary Academy

### Quinton Primary School

### Quinton Post Office

### Ilmington Sports Centre



Fernleigh Park Lancaster Way, Shackleton Village, Long Marston, CV37 5AA

Schools

Medical Centres/ Pharmacies

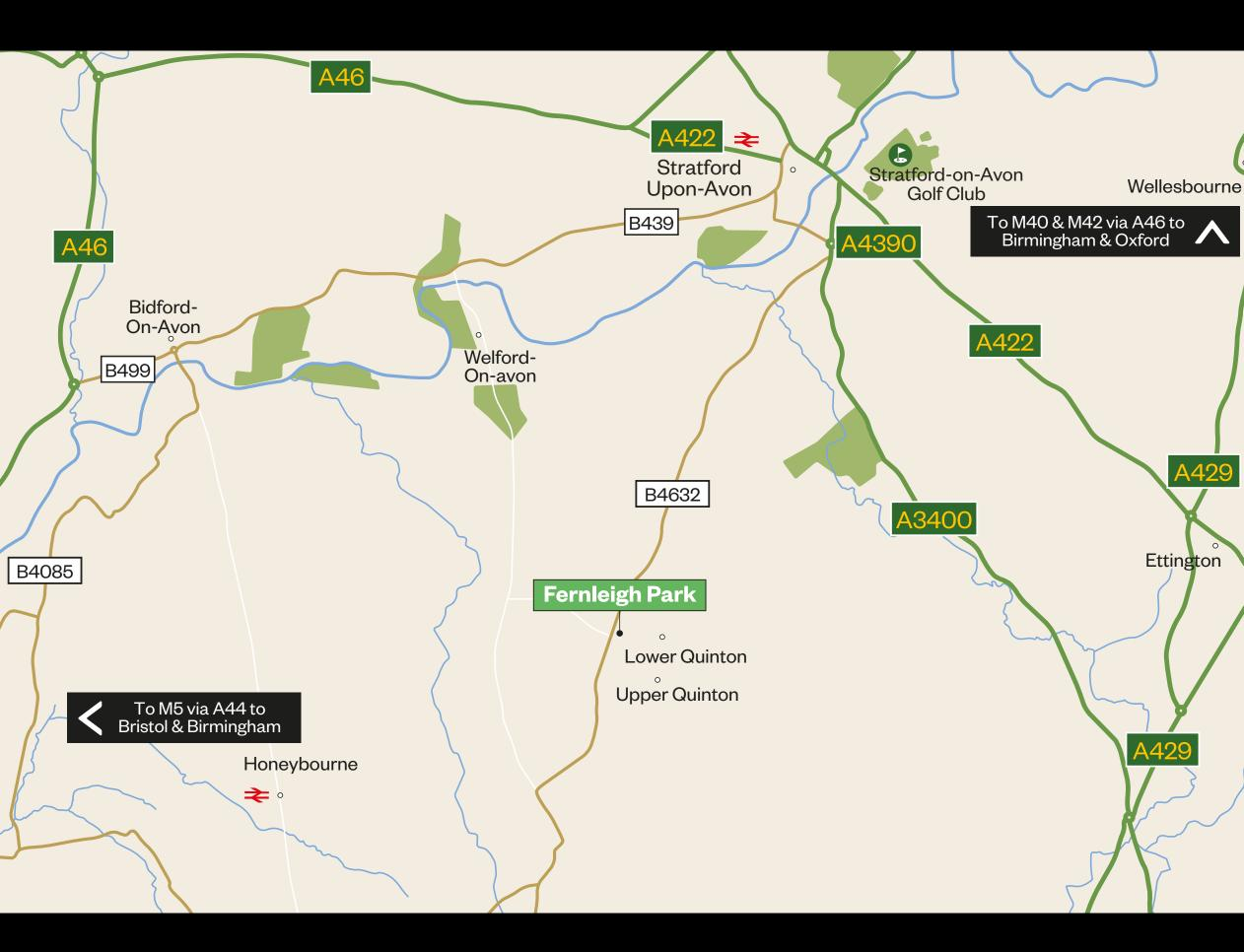
Local Shops

Post Offices

Local Activities

Employment





Journey times are approximate. Train journey times are accurate as of April 2022 and are sourced from thetrainline.com

## Getting around



By cycle: The greenway link taking you straight from the village of Long Marston to Stratford town centre



By car: The M40, M42 and M5 are within easy reach



By train: Travelling by train from Stratford station to Birmingham Moor Street in 48 minutes, direct to Warwick and Leamington and London Marylebone just over 2 hours away. From Honeybourne station connecting to Worcester and Oxford. London Paddington is around an hour and a half



By bus: Regular bus routes to local towns and villages

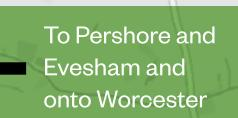


## Cycling and walking

Living at Fernleigh Park means you have real choices of a healthier, more responsible way in which to get around. Whether it's for leisure, exercise or commuting there are numerous official routes to cycle or walk to where you want to get to, and what's more, you can take in some beautiful scenery, landscape, nature and heritage along the way.

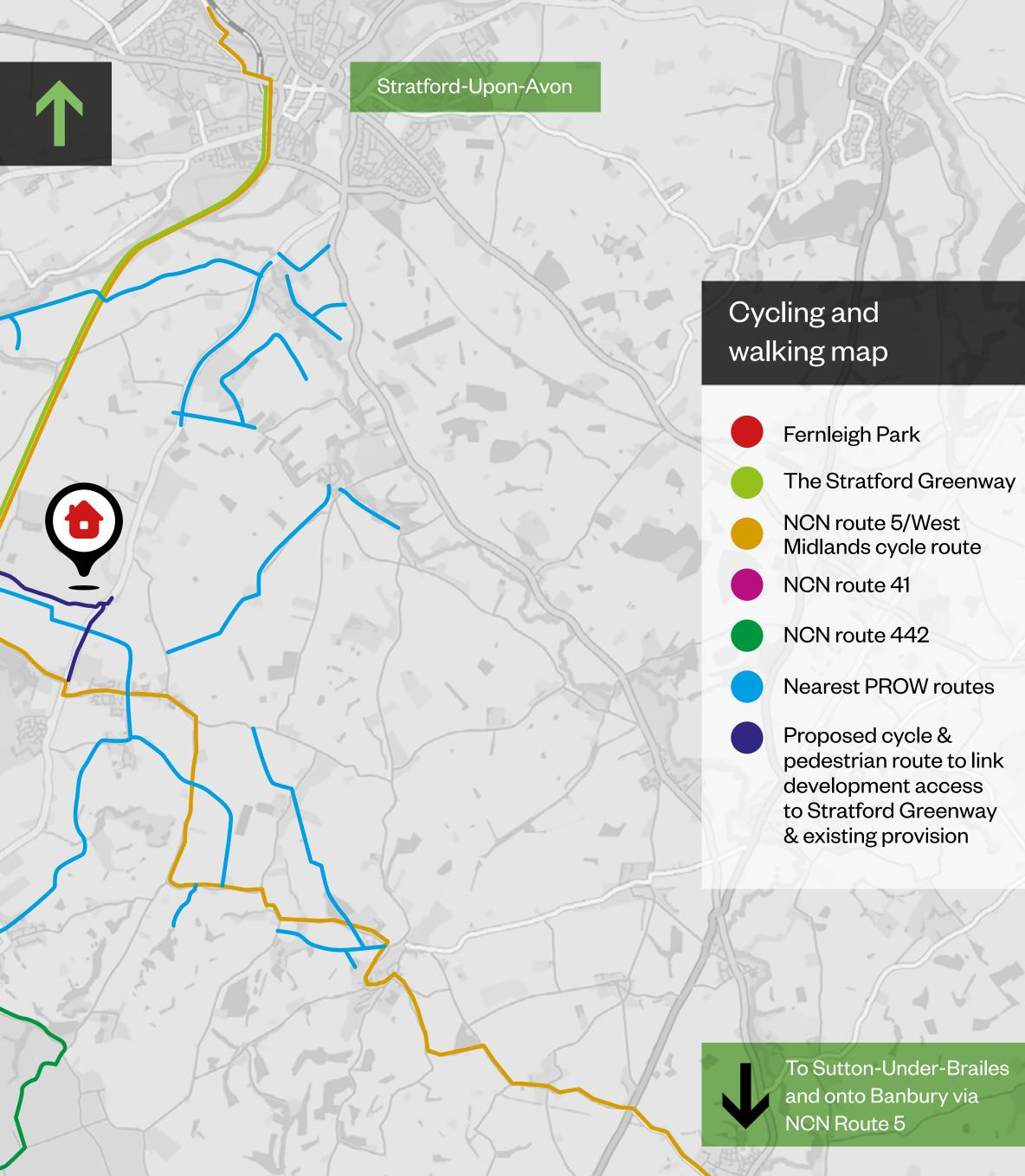
Click here to find out more about the local area

To Redditch and onto Birmingham via NCN Route 5



To Moreton-In-Marsh via NCN Route 442 and onto Stow-On-The-Wold via NCN Route 48







### **Stratford Greenway Link**

5.3 miles, 8.5 kilometres 100% traffic-free, 3.3% asphalt





1 hour 46 minutes walking\*

Following the course of an old railway line this traffic free route will take you through the peaceful countryside of Long Marston crossing the River Avon using Stannals Bridge and into Stratford centre.

### NCN Route 442

53 miles, 85.2 kilometres 8.5% traffic-free, 96.4% asphalt



4 hours 25 minutes cycling



17 hours 46 minutes walking\*

Moreton-in-Marsh and Hanborough in Oxfordshire.





- A scenic route passing through picturesque Cotswold sites and villages. In two parts; the first follows part of the Cotswold Line railway from Worcester to Evesham via Pershore; the second links Honeybourne,

### NCN Route 5/ West Midlands Cycle Route

366.7 miles, 590.1 kilometres 42.4% traffic-free, 88.2% asphalt



30 hours 30 minutes cycling



122 hours 15 minutes walking\*

A long-distance route passing through both the beautiful British countryside and some of its historic towns and cities. It travels in sections from Reading to North Wales taking you through the northern half of the Thames Valley cycle route crossing the Chiltern Hills and Oxford. Route 5 forms much of the West Midlands cycle route to Long Marston following Stratford Greenway.

\*All quoted times are non-stop and are estimated guide only. Times will vary dependent on an individual's pace and breaks during the journey. Travel times taken from www.sustrans.org.uk

### **NCN Route 41**

120.7 miles, 194.2 kilometres 40.0% traffic-free, 82.1% asphalt





40 hours 25 minutes walking\*

A charming long-distance cycle ride offering you the opportunity to visit lovely towns such as Bristol and Gloucester seeing woods rich with wildlife, impressive architecture such as the medieval cathedral in Gloucester and Clifton Suspension Bridge outside of Bristol.

### **Public rights of way**

Monarch's Way is based on the 615 mile route taken by King Charles II during his escape after defeat by Cromwell in the final battle of the Civil Wars at Worcester in 1651. It takes in Boscobel (the Royal Oak Tree), Stratford upon Avon, the Cotswolds, Mendips and the South Coast from Charmouth to Shoreham and connects to numerous other long distance routes.



\*All quoted times are non-stop and are estimated guide only. Times will vary dependent on an individual's pace and breaks during the journey. Travel times taken from www.sustrans.org.uk









**The Solville** 5 bedroom detached home

5 bedroom detached home

**The Marston** 



**The Tilhurst** 5 bedroom detached home



The Jayfield 3 bedroom detached home with stur



The Oatvale

4 bedroom detached home

4 bedroom detached home

**The Nenhurst** 



The Osmore 4 bedroom detached home





**The Hunsley** 3 bedroom detached home

4 bedroom detached home

**The Kinfield** 



**The Hurwick** 

3 bedroom detached home

The Himscot	
3 bedroom semi-detached home	

**The Hulscott** 3 bedroom semi-detached home

**The Belford** 2 bedroom terraced home







The above development layout is not drawn to scale and is for general guidance only. Road layouts, pathways and external treatments may differ. Landscaping is indicative only. Please confirm the most up-to-date details with our Sales Consultant prior to reservation. BCP: Bin Collection Point. CS: Cycle Store.

### View our interactive siteplan for our latest availability



## Choose the home that's right for you



**The Marston** 5 bedroom detached home





Computer generated images are for illustration purposes only, plot specific elevations and finishes may vary.

**The Solville** 5 bedroom detached home



Click here for current availability and prices

**The Tilhurst** 5 bedroom detached home



**The Oatvale** 4 bedroom detached home

**The Nenhurst** 4 bedroom detached home



**The Osmore** 4 bedroom detached home







**The Kinfield** 4 bedroom detached home





The Himscot 3 bedroom semi-detached home





Computer generated images are for illustration purposes only, plot specific elevations and finishes may vary.

**The Hulscott** 3 bedroom semi-detached home



Click here for current availability and prices

**The Hunsley** 3 bedroom detached home



**The Belford** 2 bedroom terraced home

**The Hurwick** 3 bedroom detached home



The Dinfield 2 bedroom semi-detached home

The Jayfield 3 bedroom detached home with study

 $\rangle$ 

See our Virtual Tours







### Desirable in every detail

The finishing touches, unexpected flourishes and innovative features. Designer kitchens with desirable technology built-in, for showing off your culinary flair. Sleek family bathrooms and en suites with high specification sanitaryware, for indulging in some well-deserved pampering.

With every home comfort considered for energy-efficient and low maintenance living, each aspect of your family home is beautifully designed and built to an exacting standard; because when you look for quality, it's the little things that make all the difference.

Click here to view the full specification







## What our customers say


We really wanted to move out of the centre and to settle down surrounded by open spaces and abundant countryside, creating more opportunities in a better location for our daughter and plenty of walks for our dog. We were really impressed with the style of the houses and the location suited us perfectly as it was surrounded by countryside, but was still within easy reach of our family, as well as larger towns and cities.

When we're together, we spend most of our time outdoors – nearly half of Fernleigh is dedicated to green open space, and the Ootswolds is just a short trip out. When we're inside, you'll find us relaxing in the family room, which extends into the garden. Its open-plan kitchen is ideal as Teresa loves cooking, so we can all chill out after a long day and relax in there on an evening – it's great.

See more customer stories, reviews and ratings







## Why buy new

There's nothing quite like moving into a brand-new home. From newly-installed kitchens and bathrooms to the peace of mind of knowing that your property is safe, energy efficient and low maintenance.

What's more, you're buying a complete blank canvas on which to stamp your own individual style.





Modern fixtures, fittings & technology

Hyper fast fibre optic broadband

Less maintenance

Energy efficient

A chain free move

A blank canvas

Click here to find out more about the top reasons to buy new



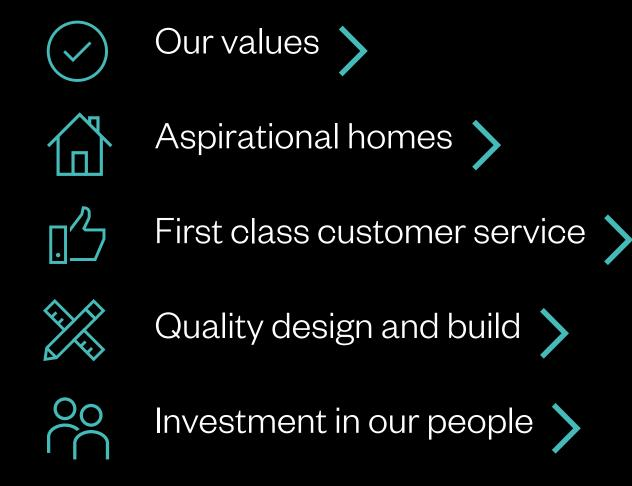
## Cala Homes

Cala Homes' primary goals are to deliver design excellence in everything we do and ensure a first class customer experience for everyone who buys one of our homes.

To achieve this, we focus on investing in our most important asset - our people - and running an effective and sustainable business that makes a positive contribution in the areas where we operate.

Cala is built on the foundation values of passion, quality, delivery and respect.

about Cala Homes.



### Click on the arrows below to find out more

- Investment in our people







### Sustainability the Cala way

Cala has a rich heritage originally dating back to 1875. We started building homes in the 1970s and, for over 50 years, have been creating high quality, sustainable new homes and communities. However it is not just what we do, but the way we do it that matters to Cala. Thinking sustainably is at the heart of everything we do; from identifying the right sites, through creating a safe, healthy and fulfilling working environment, to taking a sensitive approach to development and delivering communities that meet local

requirements.

As part of our sustainability journey we are aiming to reduce our paper usage by 90% across the company, including the customer journey, which is why we are aiming for online only brochures at our developments.

Click on the icons below to find out more about our sustainability journey.





IMPORTANT NOTICE TO CUSTOMERS: The Consumer Protection from Unfair Trading Regulations 2008. Cala Homes (Cotswolds) Limited operates a policy of continual product development and the specifications ontlined in this brochure are indicative only. We reserve the right to implement minor changes to the sizes and specifications shown on any sizes and specifications shown on any plans or drawings in this brochure without warning. Where alterations to the design, construction or materials to be used in the construction of the property would materially alter the internal floor space, appearance or market value of the property, we will ensure that these changes are communicated to potential purchasers. Whilst these particulars are prepared with all due care for the convenience of intending purchasers, the information is intended as a guide. The computer generated images and photographs do not necessarily represent the actual finishings/elevation or treatments, landscaping, furnishings and fittings at this development. Floor plans, dimensions and specifications are correct at the time of print. The illustrated location map is a general guide only. Please note that distances and timings referred to in this brochure are approximate and sourced from Google Maps. For information relating to weather in the area of this development, please refer to the Meteorological Office (www.metoffice.gov.uk). Nothing contained is accurate at date of publication on 23.03.23. Cala (Cotswolds) Limited, Second Floor, Building One, Oxford Technology Park, Technology Drive, Kidlington, Oxfordshire, OX5 1GN: Agent of Cala Management Limited.



# Welcome to your new home

Cala at Fernleigh Park, Lancaster Way, Shackleton Village, Long Marston, CV37 8LL (alternatively use CV37 5AA)



Click here to arrange your viewing

